# Progress Monitoring: Driving Results and Staying Compliant

Presented by:

Ashley Cook, Division of IDEA Implementation and Preschool





## Getting from Compliance to Results

#### Why compliance?

- Individuals with Disabilities Education Act (IDEA)
- Kentucky Administrative Regulations (707 KAR)

#### What about results?

- It's why we do what we do.
- Case law:
  - The Individual Education Program (IEP) must be reasonably calculated to enable a child to make progress appropriate in light of the child's circumstance.

Endrew F. v. Douglas County Sch. Dist. RE-1, 69 IDLER 174 (U.S. 2017)



# Supporting Documents

- Guidance
   Document for IEP
   Development
- 2. IEP and Lesson
  Plan Development
  Handbook
- 3. Specially Designed Instruction Guidance



#### KENTUCKY DEPARTMENT OF EDUCATION

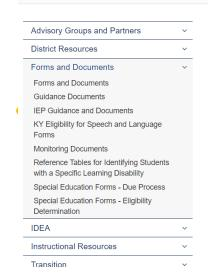
Our Children, Our Commonwealth

Assessment/Accountability Career and Technical Education Commissioner of Education Communications District/School Support Educational Programs 

Educator Development and Equity Exceptional Children Federal Programs Kentucky Board of Education School Improvement Standards/Content Areas 

Kentucky School for the Blind Kentucky School for the Deaf

 $\begin{tabular}{ll} \bigstar & > & \underline{Exceptional\ Children} & > & Special\ Education \\ \end{tabular}$ 



SPECIAL EDUCATIO

#### **Special Education Services**

Published: 10/9/2020 2:25 PM

Welcome to the Office of Special Education and Early Learning (OSEEL). This site includes information on all aspects of special education programs in public schools. We welcome your comments and suggestions. If you need further assistance with finding information on special education programs in Kentucky's public schools, please contact us.

#### Veronica Sullivai

Office of Special Education and Early Learning Division of IDEA Implementation and Preschool 300 Sower Blvd., 5th Floor Frankfort, KY 40601 (502) 564-4970 Fax (502) 564-6721

veronica.sullivan@education.ky.gov







## Other Supports

#### Locally:

- ARC Chairperson
- The Director of Special Education (DoSE)
- Regional cooperative

#### Online:

- The IRIS Center (iris.peabody.vanderbilt.edu)
  - Intensive Interventions (parts 1 and 2)
  - Progress Monitoring: Math
- Progress Center (promotingprogress.org)
  - The IEP: What Every Educator Needs to Know to Promote PROGRESS

#### **During the Admissions and Release Committee (ARC) meeting:**

- I. Present Levels
- II. Annual Measurable Goals
- III. Specially Designed Instruction
- IV. Special Education Services





- I. Present Levels The Present Levels provide the ARC with a baseline of the student's strengths and needs.
  - They are the foundation on which the IEP is built, and the basis for generating measurable annual goals, specially designed instruction (SDI) and supports and services to meet individual student needs.
  - There should be a direct relationship between the information in this section and the measurable annual goals, any short-term objectives or benchmarks and the accommodations developed and recorded in the rest of the IEP document.
  - The Presents Levels provide the **baseline** for which a student's progress will be measured.



- II. Annual Goals Measurable annual goals are statements of anticipated results to be achieved in a calendar year, or sooner, as determined by the ARC.
  - These goals should be designed to meet the needs resulting from the student's disability in order to make progress in the general curriculum.
  - The goals must be **appropriately ambitious** in light of the student's circumstances and consider the student's potential for growth.
  - Measurable annual goals are focused on bridging the gap from where the student is (baseline) to where the student needs to be (goal) and address both academic and functional skills.





#### II. Annual Goals – Considerations:

- What is the current level of performance?
- What is the time frame?
- What would be the average rate of growth needed?
  - How to calculate: goal baseline = gap
     gap ÷ weeks = rate of growth per week
  - Example: 80 20 = 60

 $60 \div 40 = 1.5 \text{ pts per week}$ 

The ARC can use this information and the child's circumstances to determine an appropriately ambitious goal.



#### III. Specially Designed Instruction (SDI) is:

- necessary for the student to make progress toward the measurable annual goal, rather than merely beneficial;
- planned, designed and initially delivered by a special education teacher, or a speech-language therapist (only if the student's category of disability is speech/language);
- instruction required to a degree or at an *intensity* not available to all students; and
- instruction required for the student to learn to use an assistive technology device, material, strategy or service.

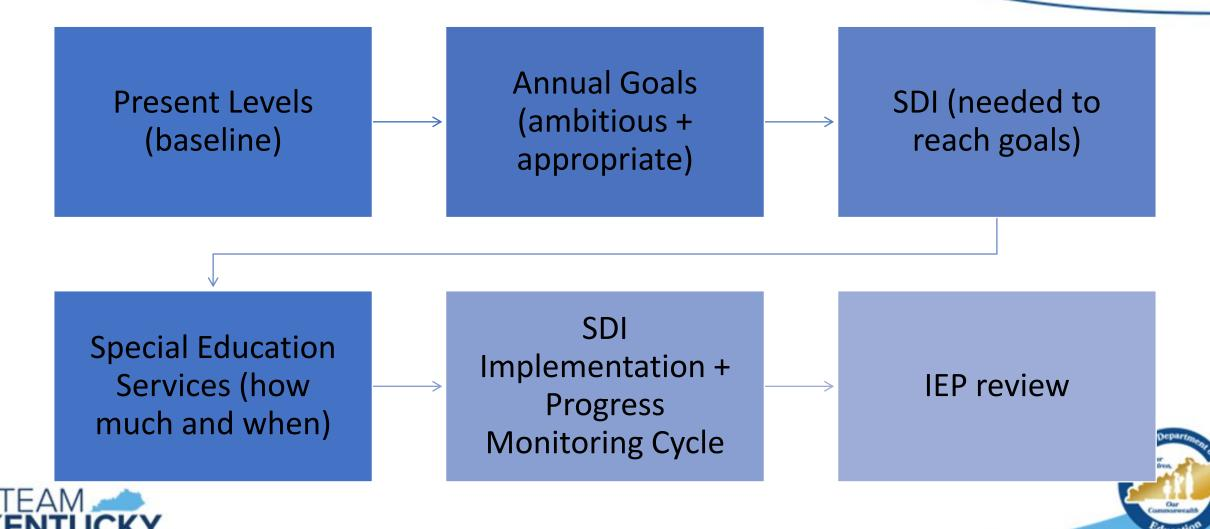




- III. Special Education Services are the SDI services identified through the development of the IEP. Upon completion of the IEP, the ARC determines:
  - the frequency and duration of services;
  - the service provider; and
  - the location in which the services will be delivered.







## Outside of the ARC

- I. Progress Monitoring
- II. Analyzing Data
- III. Adapting Interventions
- IV. Progress Reports





## Progress Monitoring: Compliance

The IDEA specifies that the IEP include:

"A description of –

- i. How the child's progress toward meeting the annual goals ... will be measured; and
- ii. When periodic reports on the progress the child is making toward meeting the annual goals ... will be provided."
  IDEA Section 300.320(a)(3)





## Progress Monitoring: Results

#### Progress monitoring allows you to:

- Continuously evaluate student learning
- Monitor the effectiveness of instruction
- Make instructional changes to improve progress





## Progress Monitoring Cycle

#### Step 1: SDI Selction

The ARC team selects the SDI.



#### Step 2: Progress Monitoring

The SDI is implemented, and progress monitoring data is collected.

#### Step 3: Analyze Data

The special education teacher reviews data (progress data, anecdotal notes) to determine if intervention needs adapting.

Positive response to SDI.

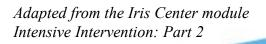
Nonresponse to SDI.

#### Step 4: Adapt Intervention

Adapt the intervention based on the student's need.









## Step 1: SDI Selection

Selection of Specially Designed Instruction (SDI) is always a decision made as part of the Admissions and Release Committee (ARC) meeting process. When selecting SDI, the ARC should consider:

- Baseline data;
- A goal; and
- Intensity and type of intervention needed to reach the goal.

For more information on SDI selection, see IEP and Lesson Plan Handbook and SDI Guidance.





## Step 2: Progress Monitoring

#### Make a plan:

- ✓ Measure frequently and systematically;
- ✓ Ensure appropriate data collection training; and
- ✓ Use the annual performance criteria.

#### **Process:**

- Create a graph
- Administer and score probes (or collect behavior data)
- Graph scores

Guidance Document for IEP Development, pg. 68

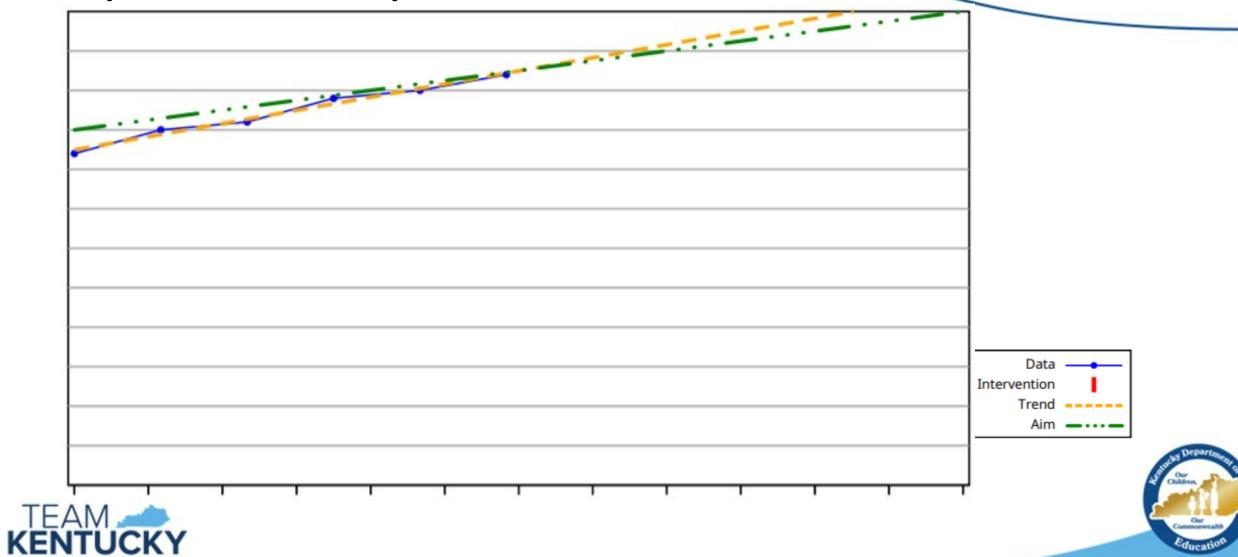




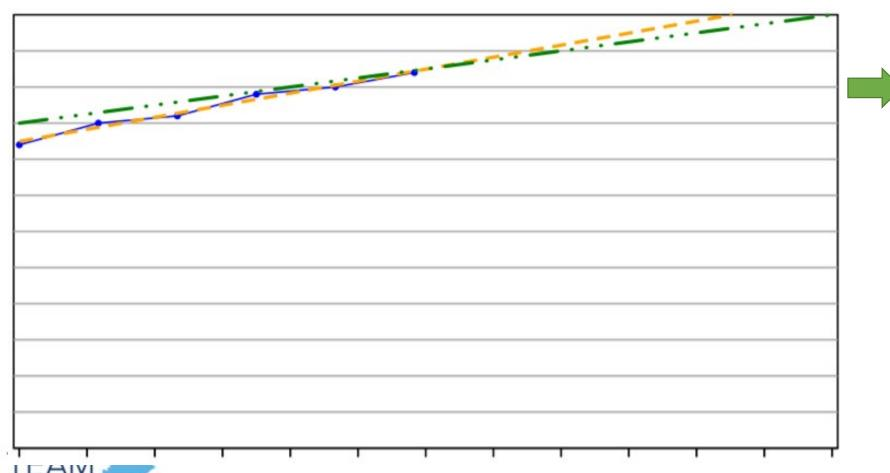
- 1. Give intervention time to work
  - a) Elementary: 6-8 weeks
  - b) Middle/High: up to 12 weeks
- 2. Collect data throughout intervention
- 3. Use the 4-6 most recent data points to determine if student is making progress.



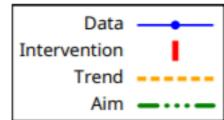




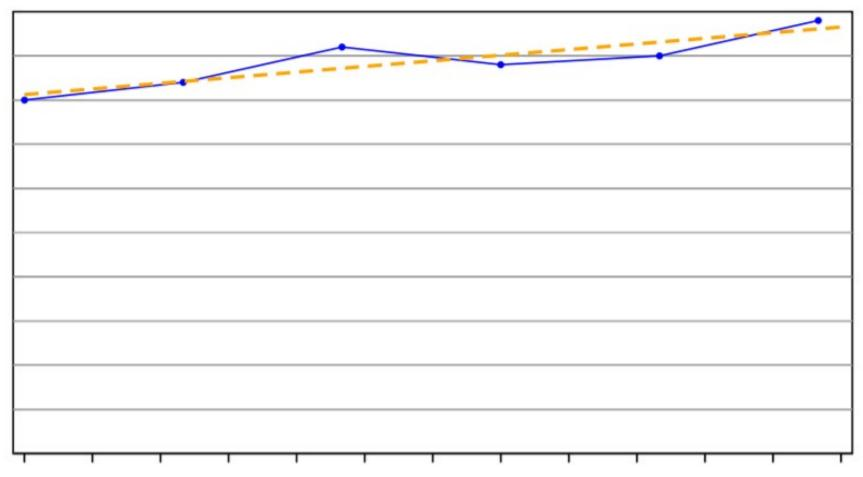
#### Responsive:



Continue current intervention and progress monitoring.







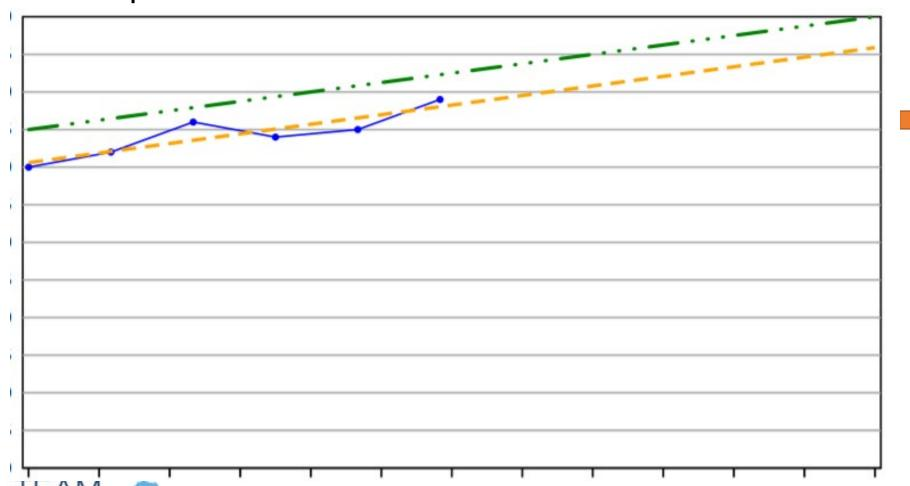
This graph is upward trending. How do we know if the student is on track with the goal?



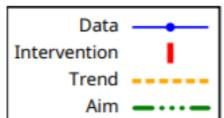




## Step 3: Analyze Data Nonresponsive:



Continue to Step 4: Adapt Intervention





## How an Aim Line Helps

Including an aim line on a progress monitoring graph:

- Creates a visual of how the student should be progressing.
- Makes it easy to tell if a student is on track with the goal or behind the target. Without an aim line, you may think an upward trending graph is on track.
- Allows IEP team, including parents, to gauge how the student is progressing and can help drive future IEP-related decisions.





## Step 4: Adapt Intervention

If a student is showing a nonresponse or an insufficient response to the intervention, you may want to adapt the intervention. Be sure to include the intervention adaptation on the progress monitoring graph.

**CAREFUL** – Adapting an intervention and changing the SDI are NOT the same thing. A change in the SDI must be an ARC decision.





## Repeat Steps 2-4

Monitor the student's progress while implementing the adapted intervention. Repeat steps 2-4 as often as needed during the IEP year.





## Staying Compliant with SDI

- Specially Designed Instruction (SDI) frequency, duration, location and type must be decided upon by the ARC.
- The type of SDI can be *adapted* outside of the ARC.
  - Anytime the SDI is adapted, a vertical line should be placed on the progress monitoring graph and a description of the change should be included in the anecdotal notes.





## Compliant Changes

Quantitative	Qualitative
The amount of time or location of the	The processing strategy or the delivery of
intervention (think Special Education	instruction (SDI)
Services and LRE)	
Always an ARC decision.	An adaptation does not always require an ARC decision.
Examples:	Examples:
-increasing amount of time for SDI	-SDI: Direct instruction in the use of graphic
-moving student from co-teaching to	organizers. <b>Adaptation</b> : Change the style of
resource	graphic organizer
	-SDI: Explicit instruction in self-monitoring
	techniques. <b>Adaptation</b> : Use a visual timer
	instead of a checklist.

## SDI Adaptations

SDI	Current	Adaptation
Constant time delay of letters	3 second delay	5 second delay
Explicit Instruction in Fluency	Choral reading	Echo reading
Strategies		
Direct instruction in Comprehension	Summarizing	Paraphrasing
Strategies		
Direct instruction in use of graphic	Idea web	Main idea and supporting
organizers		details
Explicit instruction in self-	Self-monitoring checklist	Visual timer
monitoring techniques		
Explicit instruction in conversational	Maintaining topic	Initiating conversation
skills		
Explicit instruction in use of calming	Mindful breathing	Using a cool-down space
strategies		



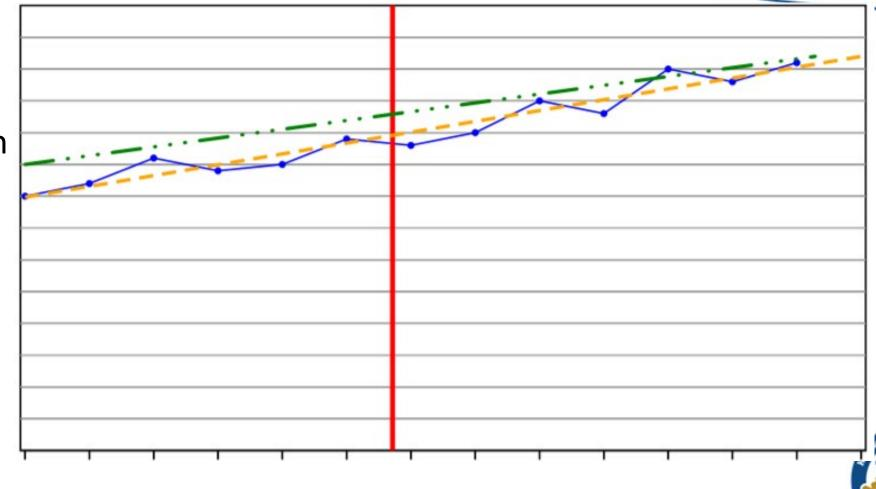
This list is not exhaustive. See IEP and Lesson Plan Handbook for further support.

## Graph and Notes Example

**SDI:** Direct instruction in comprehension strategies

**Adaptation:** 

Direct instruction in paraphrasing





# Using Data to Report Progress to Parents

When reporting progress to parents, a progress report must consist of more than a statement indicating that the student is or is not making progress. The analysis should include:

- The student's progress in meeting the measurable annual goal, including starting and ending data points for that grading period.
- Any instructional changes that occurred during the grading period and the rationale for the change(s) should be noted.
- An explanation if any significant decreases or increases in progress that occurred during the grading period.



## When to convene the ARC

- 1. At least annually (see page 69 of the Guidance Document for IEP Development for end-of-the-IEP cycle analysis).
- 2. If, after multiple adaptations, the student continues to not make progress using the current SDI.
  - **Note:** If the student continues to show a nonresponse to multiple intervention adaptions, first ensure the intervention is being implemented with fidelity.
- 3. If the student achieves the goal or is well above the aim line.





## Summary

- 1. The IEP is linear each section supports the next.
- 2. Progress Monitoring and adapting interventions is cyclical.
- 3. Always use the SDI decided upon by the ARC. When in doubt, talk it out.
- 4. Know when an ARC is needed.





### Contact Information

Ashley Cook
<a href="mailto:ashley.cook@education.ky.gov">ashley.cook@education.ky.gov</a>
(502)564-4970, ext. 4152



